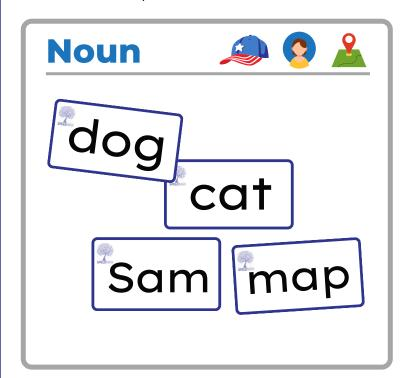


SPELD NSW Literacy Activity

Templates & Examples

Verb or Noun?

Use word cards for this task. Sort the word cards according to whether they are verbs or nouns. Make sure you always READ the card out loud!







Verb or Noun?


Use word cards for this task. Sort the word cards according to whether they are verbs or nouns. Make sure you always **READ** the card out loud!








What type of Noun?

Use word cards for this task. Sort the word cards according to what type of noun it is. Careful! Some can be both! First to collect 3 wins! Make sure you always **READ** the card out loud!







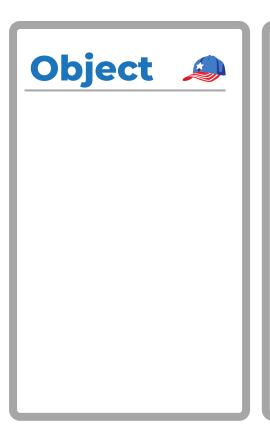





What type of Noun?

Use word cards for this task. Sort the word cards according to what type of noun it is.

Careful! Some can be both! First to collect 3 wins! Make sure you always READ the card out loud!







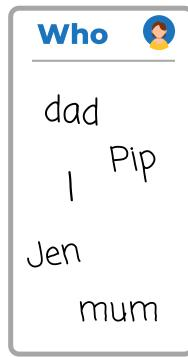


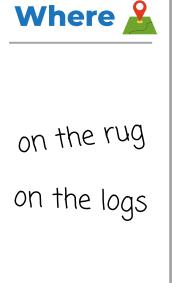


After reading a text or part of a text, ask the students to orally, through drawing or in writing (depending on their level) to identify 'Who' was in the story, 'Where' it took place, 'When' it occurred and 'what' action happened in the story.

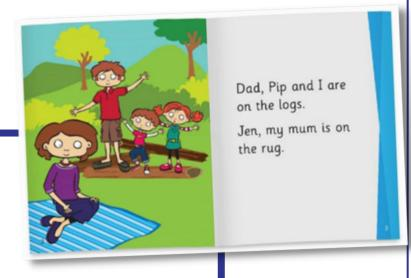
The 'wh' party:

Who When What Where











After reading a text or part of a text, ask the students to orally, through drawing or in writing (depending on their level) to identify 'Who' was in the story, 'Where' it took place, 'When' it occurred and 'what' action happened in the story.

The 'wh' party:

Who When What Where





Dad

mum

Pip

Where 🤽

in the hammock

When 🖰



hot day










The 'wh' Party;

Who When What Where















Story Sequence

Talk, draw or write what happened first, second and then at the end of the story.










Story Sequence

Talk, draw or write what happened first, second and then at the end of the story.









It's a FACT!

Talk, draw or write 3 FACTS you learned from the text.



Fish live in water.

2

Fish are cold-blooded


3

Fish have a good sense of sight, touch, and taste.



It's a FACT!

Talk, draw or write 3 FACTS you learned from the text.



2

3



Parts of Speech

from the text- this is a guided activity for teachers to do with their students after reading a text.

Noun

Verb

Adjective

"Let's go to Spain for the day!" said Nan. It was great fun but when they got back...

Spain

Nan

go

got back

great



Parts of Speech

from the text- this is a guided activity for teachers to do with their students after reading a text.

Noun	Verb	Adjective

In ES1 this should be done as an oral activity guided by a teacher. In Stage 1 students can word in pairs to complete this as written activity for stronger students or as an oral language and reading activity.

Cause and Effect

Read the text. Complete the sentence using the conjunction provided.

	because	He did not listen to his mum
Tim lost the map	but	
Mum was worried	so	
	during/while	
The map fell in the water	and	
	even though	



Cause and Effect

Read the text. Complete the sentence using the conjunction provided.

because	
but	
SO	
during/while	
and	
even though	